
# **CITISON** Life + Style EXTERIOR



Z PANEL WALL CLADDING Product Specification Sheet

### Z PANEL WALL CLADDING

Natural stone wall cladding is a great design ally as it adds textural and visual interest to both indoor and outdoor vertical surfaces.

Our Z Panel products are the answer to easy, effective and natural looking installations that deliver every time.

Perfect for pillars, fireplace surrounds, blade walls, outdoor barbecue areas and retaining walls, these modular solutions can easily transform and enliven any outdoor or indoor vertical surface.

Our Z Panel range features Rustic Mica, Rustic Granite and Rustic Grey. Each product highlights respectively the stunning nature of quartz, granite and slate and showcases them in a dry-stack appealing look. Z Panel features a cement backing which allows for time-effective and efficient installation.

One-piece corners and matching capping are also available to deliver a stunning refined and finished look.




Z Panel Wall Cladding



**RUSTIC MICA** Z Panel Wall Cladding

#### RUSTIC GREY Z Panel Wall Cladding



### **PRODUCT RANGE**



RUSTIC GRANITE



RUSTIC GREY Corner



RUSTIC MICA Corner



RUSTIC GRANITE




RUSTIC GREY Panel




RUSTIC MICA

# SIZES & FORMATS



Z PANEL Panel



Z PANEL Corner

## **TECH DETAILS**

### **RUSTIC GRANITE**

<b>Format</b> mm	Weight UOM	Pack Volumes per crate	Surface Finish
Z-Panel 600x200x25-40mm	81kg/m²	10.56m²	Split Face, Concrete Backing
Z-Corner Long Side 360/310x200x25-40mm Short Side 110/160x200x25-40mm	9kg each	80Pcs	Split Face, Concrete Backing
Estate Capping 600x300x35-60mm [Recommended Capping]	21.5kg each	50Pcs	Split Top + Rock-faced Long Edges

#### **RUSTIC MICA**

<b>Format</b> mm	<b>Weight</b> UOM	Pack Volumes per crate	Surface Finish
Z-Panel 600x200x25-40mm	81kg/m²	10.56m <sup>2</sup>	Split Face, Concrete Backing
Z-Corner Long Side 360/310x200x25-40mm Short Side 110/160x200x25-40mm	9kg each	80Pcs	Split Face, Concrete Backing
Cottage Capping 600x300x35-60mm [Recommended Capping]	20kg each	50Pcs	Split Top + Rock-faced Long Edges

### **RUSTIC GREY**

<b>Format</b> mm	<b>Weight</b> UOM	Pack Volumes per crate	Surface Finish
Z-Panel 600x200x25-40mm	81kg/m²	10.56m²	Split Face, Concrete Backing
Z-Corner Long Side 360/310x200x25-40mm Short Side 110/160x200x25-40mm	9kg each	80Pcs	Split Face, Concrete Backing
Capping 600x300x35-60mm	20kg each	50Pcs	Split Top + Rock-faced Long Edges

\* Please enquire with us to confirm stock availability. Weights are indicative only and exclude packaging \*



1300 301 898 artisanexterior.com.au